

SUMMER VACATION HOME ASSIGNMENT CLASS-I



Summer Summer

Time for fun, we run all day

In the hot, hot Sun.

Summer Summer

Jump in the pool,

Eat lot of ice-creams to keep cool.

Dear Parents.

Holidays are time when you can connect with your child in many ways. As you are your child's first and most important teacher, you can encourage your child's love of learning by participating in educational activities at home. Working together on the activities will help your child build confidence, learn to reason and develop skills necessary for his/her education.

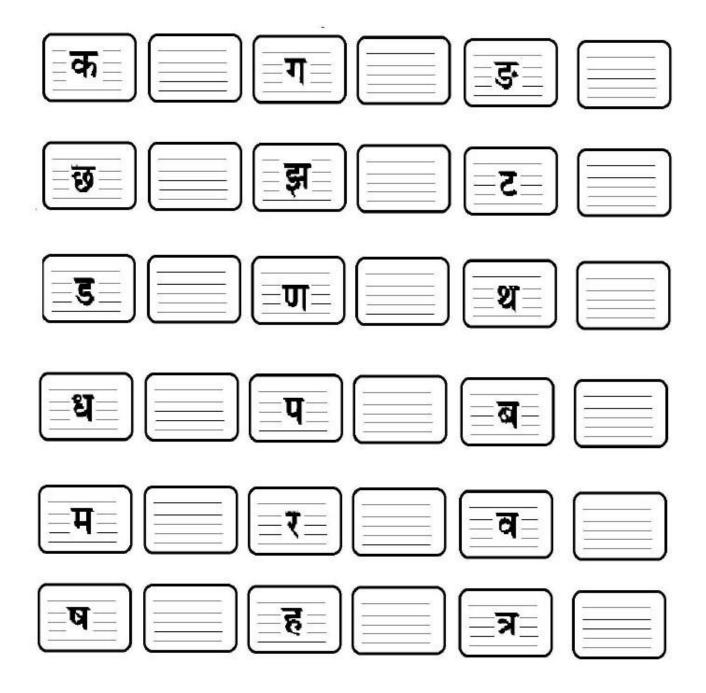
- Please submit Holiday Homework on 5th July 2018.
- Spend quality time with your children. Take them to see places of interest in Your city.
- Remember to make notes and click photographs of the places you visit.
- Take your child for a morning walk, talk about things you can see around.
- Make your child read a paragraph of English newspaper or English story book daily.
- Explain them the meaning. Note down difficult words in a diary and write their meaning respectively. This will help your child build good vocabulary.
- Let your child help around the house doing small jobs like dusting, cleaning the table, filling water bottles, watering the plants etc.
- Take your child out for a movie and have fun together. Converse with your child in English.
- Please make sure that your child completes his/her holiday homework.

Dear Children,

- Practice reading Dolch Sight words (List attached at Page 14)
- Revise all the work that is done till now of each & every subject in school.
- Improve your handwriting by writing one page of English(cursive) and Hindi on regular basis.
- Learn tables from 2 to 10 thoroughly.
- Holiday homework is to be done in the sheets provided. In case any activity requires an extra sheet, please use an A4 size sheet only.
- You need to take a printout of the home work as it is to be submitted in the school.
- Please take care of the neatness of the work.
 Note: School will reopen on 21st June 2018(Thursday).

Hindi Worksheet 1

रिक्त स्थान भरो



Hindi Worksheet 2




Hindi Worksheet 3

वर्णों को क्रम से मिलाकर रेखा खींचिए और चित्र में रंग भरिए :



Hindi Project 1

निम्नलिखित कविताओं को पढ़ो और याद करो।






Hindi Project 2

क से ज्ञ तक के व्यंजन से शुरू होने वाले दो शब्द लिखे और उनके चित्र चिपकाएँ अपनी इस पुस्तक को एक अच्छा सा नाम दें और इसका आवरण पृष्ठ (कवर पेज) को अच्छे से सजाएं।



English Worksheet 1

Find the sh words!



English

Worksheet 2

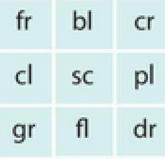
Fill in the blanks with the correct consonant blend.



ead



og







br













ab



ush



_anket



apes



um



ale

English Worksheet 3

Circle the correct "ch" word for each picture

Name:

Date: _____

ch words



chat chin chess



chip chop chum



chop chess chin



chat check chill



lunch bench pinch



chum chick chap



lunch bench pinch




pinch ranch bunch

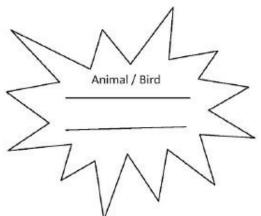


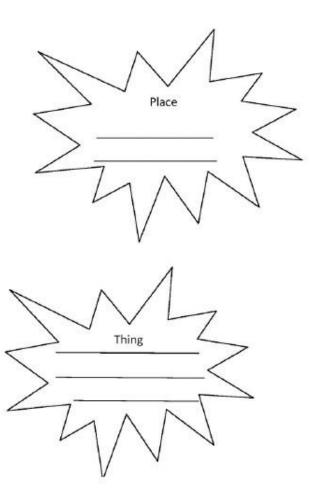
check chuck punch

I Find the nouns hidden in the word grid and then write them in the proper columns-

I	Р	G	U	N
С	Α	M	E	L
A	R	0	В	A
N	К	Т	0	М
A	L	н	Υ	Р
D	E	E	R	0
A	F	R	А	T







English Project

- Make flash cards of our National symbols.
- Learn the rhymes.





The Peacock

Peacocks have a colourful feather,
They dance in any weather,
They always live together.
Peacocks love rain,
They eat grain.



Summer Summer

Summer Summer is almost here,
Time for fun and swimming gear.
Trips to the beach are always such fun, along with the baseball and games where we run.
Summer summer Is almost here I can hardly wait
Let's give a big CHEER!





English Project

Reading at home makes a difference. Read five books of your choice. Pick five new words and complete the table given below:




S.No.	Write it (write the word)	Draw it (make an illustration)	Use it (frame a sentence)
1.			
2.			
3.			
4.			
5.			



EVS

Worksheet 1

Q1. Fill up the missing letters and colour the picture of following family members.






F_T__R

S_S__R











B_O___R

Q2. Write Yes or No.

a) We all live in a family

c) Grandparents are parents of our parents.

b) Family having six or more members is called a small family.

d) My uncle's child is my sibling.

e) We go for outings with our family.

EVS Worksheet 2

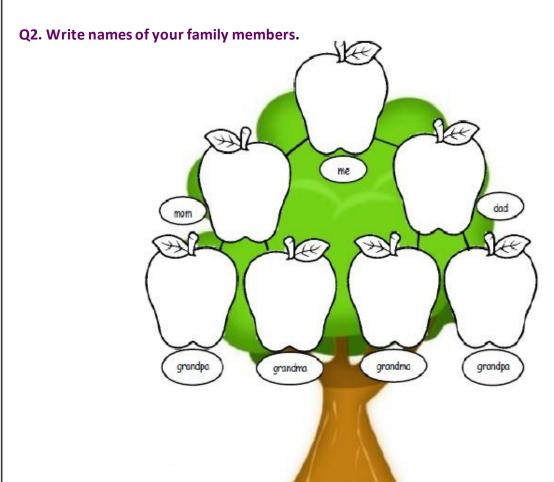
Q1. Write the type of family.





a) _____

b) _____



EVS	Worksheet 3
Q1. Match the following.	
a) I wear shoes on my	S
b) I listen song with my	
c) I see beautiful birds with my	
d) I smell with my	
e) I hold bat with my	@ @
Q2. Choose the correct answer and write in blanks.	
a) We have sense organs. (five/ se	ven)
b) Our skin helps us to things. (se	ee/ feel)
c) We wear a tie around our (arm/	neck)
d) We watch cartoons with our (sl	kin/ eyes)
e) We can the ice-cream with our ton	gue. (taste/ see)
f) Our legs help us to (smell/ sta	and)
Q3. Read the sentences and write Yes or No.	
a) We have seven body parts.	
b) We should not take care of our body.	
c) We hold things with our hands.	
d) We chew food with our tongue.	
e) Arm is a sense organ.	

EVS Worksheet 4 Q1. Label the body parts of a body.


EVS Project

KIDS ACTIVITY TIME

Q1. Make a comparative collage on A-3 Size sheet on national symbols according to your section.

- ❖ I Aqua- India and Turkey
- ❖ I Olive –India and Bangladesh
- ❖ I Violet- India and Bhutan
- ❖ I Indigo- India and U.S.A
- ❖ I Coral- India and U.K

SAMPLE:





🌉 Match.

4 tens and 0 ones 50 3 tens and 1 one 33 3 tens and 6 ones 25 2 tens and 2 ones 47 3 tens and 3 ones 31 2 tens and 5 ones 22 5 tens and 0 ones 40






Draw beads on the abacus and write the number.

4 tens and 7 ones




2 tens 6 ones 3 tens 0 ones



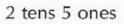
4 tens 1 one 2 tens 8 ones

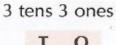
36



















50 20 40

32 48 29

13			
25			
50			
39	,,,,,,,,,,,,,,,,,,,,,,,,,,,,,,,,,,,,,,,		
32			1110
19			
40		72	
2.5			

Fourteen	
Twenty-seven	
Forty-six	
Thirty-five	
Thirty	
Twenty-five	
Forty-nine	

Maths Project

KIDS ACTIVITY TIME

Many countries observe diverse national and religious memorial days (Similar to Indian celebrations). So let's discover such events with help of current year calendar. Find day and date of such occasions in list attached.

January								
Su	Mo	Tu	We	Th	Fr	Sa		
1	2	3	4	5	6	7		
8	9	10	11	12	13	14		
15	16	17	18	19	20	21		
22	23	24	25	26	27	28		
29	30	31						





April								
Su	Мо	Tu	We	Th	Fr	Sa		
						1		
2	3	4	5	6	7	8		
9	10	11	12	13	14	15		
16	17	18	19	20	21	22		
23	24	25	26	27	28	29		
30								

May								
Su	Mo	Tu	We	Th	Fr	Sa		
	1	2	3	4	5	6		
7	8	9	10	11	12	13		
14	15	16	17	18	19	20		
21	22	23	24	25	26	27		
28	29	30	31					





August								
Su	Mo	Tu	We	Th	Fr	Sa		
		1	2	3	4	5		
6	7	8	9	10	11	12		
13	14	15	16	17	18	19		
20	21	22	23	24	25	26		
27	28	29	30	31				

September								
Su	Mo	Tu	We	Th	R	Sa		
					1	2		
3	4	5	6	7	8	9		
10	11	12	13	14	15	16		
17	18	19	20	21	22	23		
24	25	26	27	28	29	30		



November								
Su	Mo	Tu	We	Th	Fr	Sa		
			1	2	3	4		
5	6	7	8	9	10	11		
12	13	14	15	16	17	18		
19	20	21	22	23	24	25		
26	27	28	29	30				



INDIA



- Independence Day
- Republic Day
- Gandhi Jayanti





- Republic Day
- National Sovereignty and Children's Day

BANGLADESH



- Independence Day
- Bengali New Year
- National Mourning Day

BHUTAN




- Independence Day Winter Solstice



- St. Patrick Day
- Independence Day
- Veterans Day



- St. Andrew's Day Remembrance Day



Computer Worksheet - 2 Q1. Match the following pictures -Mouse Keyboard Speakers CPU Printer Monitor